International Climbing and Mountaineering Federation





Monbijoustrasse 61 · Postfach · CH-3000 Bern 14 · Switzerland +41 31 370 18 28 · www.theuiaa.org · office@theuiaa.org



'SNOW PICKETS'

Climbing and Mountaineering Equipment UIAA 155

Foreword

This UIAA Standard is only published in the English language version, which is the master text. For any validations in translation, the UIAA Safety Commission should be contacted via the UIAA Office in Bern, Switzerland.

UIAA Standards are the only 'globally recognized' standards for mountaineering equipment.

The UIAA Standards are reviewed at intervals to see whether they meet the latest technical requirements and revised if necessary.

The UIAA invites manufacturers of mountaineering and climbing equipment worldwide to become members of the UIAA Safety Commission as Safety Label Holders. Members can participate in discussions on standard requirements, test methods and revisions thereof (see the "General Regulations for the UIAA Safety Label").

A <u>complete list of UIAA Standards</u> for mountaineering and climbing equipment can be found on the UIAA website.

This standard has been created and updated based on scientific research coordinated and funded by UIAA, as a service to all mountaineers.

© 2015, 2016, 2017 UIAA

Copyright is secured for the present standard work including all its parts. Any use beyond the limit of the copyright act is forbidden by law.

This concerns especially copying, microfilming and feeding and processing in electronic data systems.

VERSION	UIAA 155 V4_2017
LAST UPDATED	June 2017
COMPLIANCE DATE	immediate



Copyright and Version Management

This document was first published in English. The English master text is decisive in any conflict of interpretation. For any validations in translation the UIAA should be contacted via the UIAA Office in Bern, Switzerland.

UIAA declarations, standards, documents and guidelines are subject to review. Updates are recorded in the version details stated on the front page of this document.

UIAA documents are generally produced by the responsible Commission and are subject to approval in accordance with the UIAA Articles of Association.

All UIAA documents can be found on the relevant subject area on the UIAA website.

This publication may be reproduced by UIAA member federations in any form for non-profit or educational purposes, providing that the source is acknowledged. Other parties are requested to contact the UIAA office for permission.

No use of this publication may be made for resale or any other commercial purpose whatsoever without the prior permission in writing from the UIAA.

Copyright is secured for the present document including all its parts. Any use beyond the limit of the copyright act is forbidden. Copyright of photos and pictorials belong to the UIAA or according to specific credits mentioned.

The Version number refers to the latest revision, e.g. V4 is the fourth change to the document. The last update is the date of this latest version.



1. Scope

This standard specifies safety requirements and test methods for snow pickets for use in mountaineering.

2. Definitions

For the purpose of this standard, the following definitions apply:

- 2.1 Snow picket: An anchoring stake that can be stuck, driven, inserted, or buried into snow, fitted with a means of attachment.
- 2.2 **Means of attachment**: Any system that allows the attachment of a connector (in accordance with standard UIAA 121).

3. Safety Requirements

3.1 Design

- 3.1.1 Snow pickets shall have a length of at least 500 mm and an apparent surface of at least 250 cm² (Figure 1).
- 3.1.2 All edges of the snow picket with which the user's hand can come into contact shall be free from burrs.
- 3.1.3 For each configuration of use as defined by the manufacturer in the instructions for use, there shall be a means of attachment large enough to accommodate a pin with a diameter of at least 15 mm.

3.2 Strength

- 3.2.1 When tested in accordance with 4.3 and 4.4, the permanent deformation at the point of application of the load shall be less than 5 mm.
- 3.2.2 When test in accordance with 4.5, neither the attachment nor the snow picketsshall break.

3.3 Resistance to hammering

3.3.1 When tested in accordance with 4.6, snow pickets shall not show any deformation likely to affect safety, for example, cracks or separation of components. The impact area of the head shall remain sufficiently intact so as to allow further hammering.

4 Test Methods

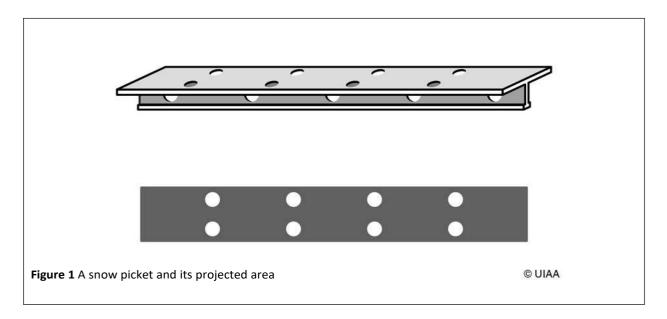
4.1 Conditioning

4.1.1. Carry out the tests at a temperature of (23 ± 5) °C.



4.2 Examination of design

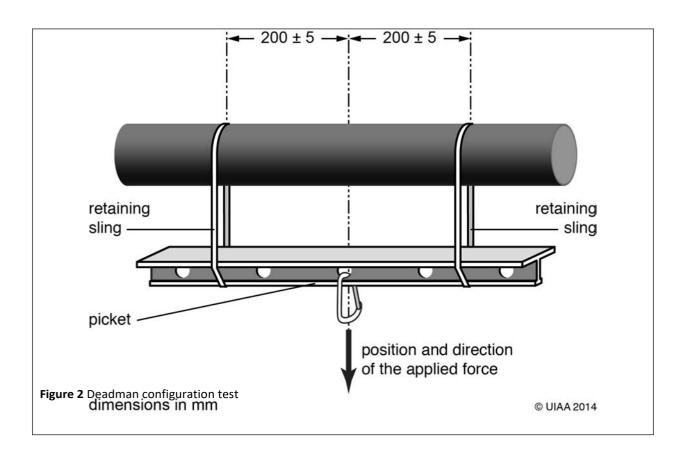
- 4.2.1 Determine the dimension of the surface of the test sample by projecting onto a plane as shown in Figure 1 and by measuring.
- 4.2.2 Test the means of attachment with a pin of (15 \pm 0.1) mm diameter.
- 4.2.3 Test by tactile examination that the test samples are free from burrs.



4.3 Strength Test, Dead Man Configuration

- 4.3.1 Apparatus—place the snow picket on two supports separated by a distance of (400 ± 10) mm as specified in Figure 2.
- 4.3.2 Procedure—a force of (250 ± 10) daN is applied for a duration (60⁺¹₋₀) s to the means of attachment (in accordance with the information supplied by the manufacturer) placed at the middle between the two supports as shown in Figure 2. After release of the load, measure the permanent deformation at the point of application of the load.





4.4 Strength Test, Vertically Inserted Configuration

- 4.4.1 Apparatus place the snow picket on the supports as specified in Figure 3.
- 4.4.2 Procedure a force of (250 \pm 10) daN is applied for a duration of $(60^{+1}_{-0})_{,}$ s to the means of attachment situated near the extremity as specified in the information supplied by the manufacturer and as shown in Figure 3. After releasing the load, measure the permanent deformation at the point of load of application.

4.5 Strength of the Attachment Point

- 4.5.1 Apparatus place the snow picket between two supports, each one distant of 50 mm apart from the attachment point as shown in Figure 4.
- 4.5.2 Procedure a force of (800 \pm 10) daN is applied for a duration of (60^{+1}_{-0}) , s to each of the means of attachment as specified in the information supplied by the manufacturer and as shown in Figure 4.

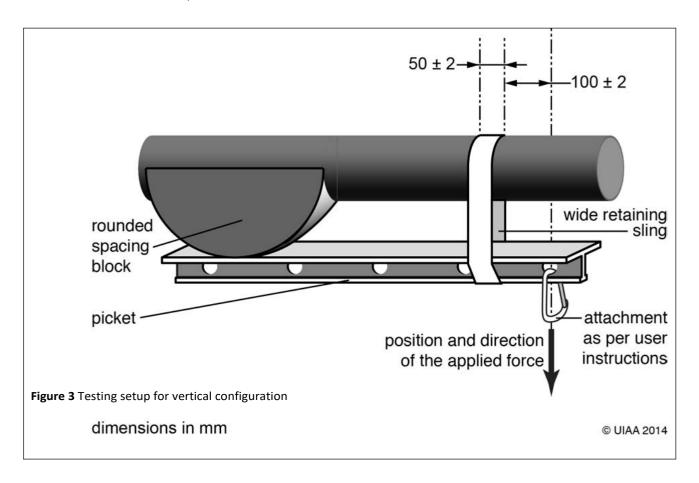
4.6 Resistance to hammering

4.6.1 Place the snow picket in a tube full of sand of granulometry 1 mm and with a diameter 5 mm more than the circonscrit circle of the snow picket. Drive the snow picket by using a falling steel body of (10 ± 0.1) kg. For the first impact, fix the drop

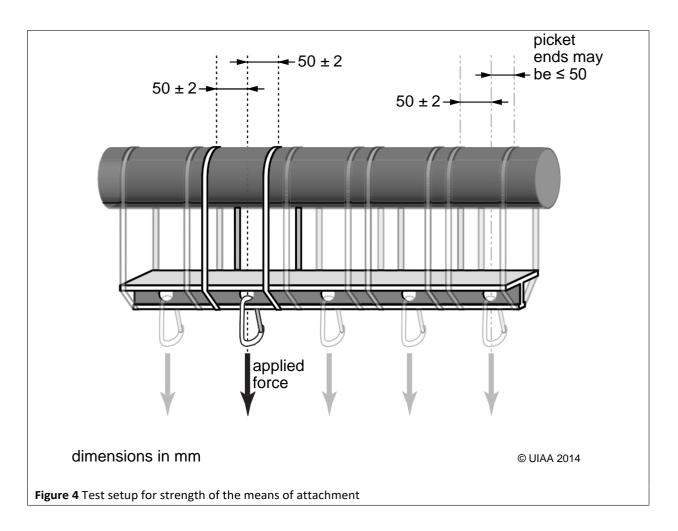


height at (375 ± 5) mm above the top surface of the snow picket. For each successive impact increase the drop height by the amount the piton has penetrated the sand. Hammered until it has completely penetrated the tube. Repeat 10 times.

Check that the requirements of 3.3 are met







5 Information to Be Supplied

- a. The name or trademark of the manufacturer, importer, or supplier;
- b. The meaning of any marking on the product;
- c. How the snow picket shall be placed in the snow, how to attach to the snow picket to the belay chain/anchor, and how the snow picket shall be loaded;
- d. A warning that the correct placement in the snow is very important to withstand aload reliably;
- e. A warning that there is no guarantee that the snow picket will withstand a highload, even when placed correctly into the snow;
- f. How to choose other components for use with the product;
- g. How to maintain and service the product;
- h. The lifespan of the product;
- i. The effects of chemical reagents and temperature on the product.

The "information to be supplied" shall be given in Standard English and, if required, in the official language(s) of the country in which the product is made available on the market. As an alternative to a printed form, the information may be provided via an electronic or other data storage format link (e.g. a QR code) allowing the downloading of the information. The



information link shall be preceded or surmounted by an icon showing an open booklet; the information link and icon may be directly printed on the product in a clearly visible and accessible place.

6. Marking

Snow pickets shall be marked with at least the following information:

- a. name or trademark of the manufacturer, importer or supplier
- b. a pictogram showing the method of use

7. Demonstrating that the Requirements are met

- 7.1 The safety requirements shall be satisfied by a test report from a UIAA-approved test laboratory.
- 7.2 In sections 3.1. (a), if the product is not manufactured under a quality control program—ISO 9000 or Article 11A or Article 11B of European directive 89/686/CEE for Personal Protective Equipment—the number of samples for every test shall be three time more than the number specified in the standard, and every sample shall pass the tests

8. Attachment of the UIAA Label

8.1 For any model of mountaineering equipment, which has been awarded the UIAA Label, the UIAA recommends that the UIAA Trademark (see below) or the four letters "UIAA" be marked clearly and indelibly on each item sold in accordance with the branding guidelines specified in the "General regulations for UIAA Safety Label".





UIAA

8.2 In addition, the UIAA Trademark or the four letters "UIAA" may be included in the instructions for use and/or on a swing ticket as well as in catalogues and other publications of the manufacturer. In the last case, the illustration and/or the text must clearly apply only to the equipment which has been awarded the UIAA Labe



UIAA 155 Snow Pickets revision history		
Version	Date	Comments
UIAA 155V1	June 2015	Accepted, Chamonix, June 2015
UIAA 155V2	November 2015	Accepted, corresponding vote, Oct 2015; reduced
		permitted
		length to account for even meter lengths of picket stock
UIAA 155V3		Further clarifications for measuring strength and deformation for
		pickets shorter than 500 cm; initiated October 2015; vote expected Jan 2016.
UIAA 155V4	June 2017	4.1 The information to be supplied (in accordance with EN 893) shall be given at least in the five official UIAA languages (English, French, German, Italian, Spanish) or alternatively in the language of the country in which the product is sold.
		Has been updated with: The "information to be supplied" shall be given in standard English and, if required, in the official language(s) of the country in which the product is made available on the market. As an alternative to a printed form, the information may be provided via an electronic or other data storage format link (e.g. a QR code) allowing the downloading of the information. The information link shall be preceded or surmounted by an icon showing an open booklet; the information link and icon may be directly printed on the product in a clearly visible and accessible place. Unanimously approved Safecom Worden June 2017